

Learn new playground games, or raise money to buy more playground equipment.



Put more seats in the playground for lessons outdoors and sitting at playtime.



Make a wildlife area and grow plants that birds and butterflies like.

How would you improve your school playground?

Playground patrols – pupils who look out for problems such as bullying.

School gardens – growing flowers or even vegetables to eat.

Outdoor art projects - mosaics, murals or sculptures.

FACT: Markethill school in Aberdeen, Scotland set a WORLD RECORD in their playground when 202 people 'hula-hooped' continuously for 2 minutes.





# Dining room

This is our dining room - I love it here because I like eating. When the pupils don't finish their lunch, I get the leftovers.





FACT: The Government gives each primary school 45p per pupil to spend on lunch.

# Toilets

Hold your breath - these are our toilets, and they don't smell too good. We have quite a few problems with toilets as you can see. Some pupils say they hang on until they get home, but that's not good because you can't concentrate in lessons if you're bursting to go!





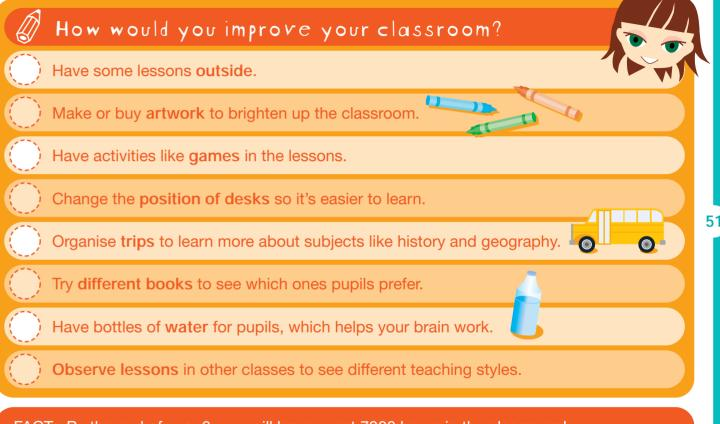


FACT: The government now wants adults to listen to pupils' ideas when new schools are built. Find out more at www.bsf.gov.uk

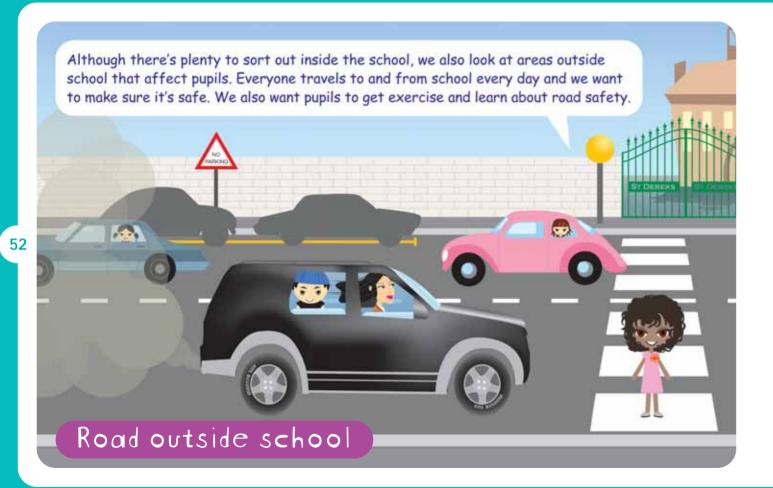
# Classroom

This is my class, and we're doing a maths lesson. Maths is my favourite but some people are not so keen. The School Council can't decide what the pupils learn, but we can give ideas about how we are taught and what kind of activities we do.





FACT: By the end of year 6, you will have spent 7200 hours in the classroom!





FACT: 40% of primary pupils are driven to school – that's almost twice as many as 20 years ago.

Organise cycle training for pupils who want to come to school by bike.





This is our town, and when pupils aren't at school they need places to go and things to do which are fun and safe. Our School Council can help by finding out what pupils think and giving ideas to the people in charge.





# School environment

Our Council wants to help keep the school looking nice. We also want to reduce waste and reduce the impact on our environment. This can also save the school money and improve our health.

## Litter

We could go and see how much litter there is around the school. We can also check where the worst areas are and what types of litter we find. It might not be the pupils fault if other people are using the school in the evenings or weekends.

# Recycling

Can we reduce the amount of paper we use? Can we use both sides before throwing it away, and do we need to print so many copies of things? Can we re-use envelopes?

We can find out about our local recycling scheme and start collecting paper, glass and plastic. How much waste is produced from our packed lunches? Even things like apple cores and banana skins can be used to make compost.







# Energy

There are lots of ways to reduce the amount of energy we use. This could be by using heating, hot water, lighting, TVs and computers more carefully.



#### Water

We can make sure people turn taps off properly, or change the type of taps we use.



# School Grounds

How does our school look? We can ask pupils to take photos of their favourite and worst parts. We can also make the school entrance look nicer and more welcoming for visitors. What about classrooms, corridors and the playground?

The state of the s



When we have looked at all these things, we hope to become an Eco-School.

To find out how your school can be one too, see www.eco-schools.org.uk

# Transport

We could look at the way we get to and from school and see if we can reduce traffic jams and pollution. There are more ideas on page 53.



# FUNDRAISING

One of the best things about our School Council is that we raise money for charities. Organising fundraising events is fun, and we get to support good causes too.





## Non-uniform day

Pupils pay £1 to not wear their uniform, or wear fancy dress for the day.



#### Bring & Buy sale

Pupils can bring things to sell, like unwanted games or CDs. You can also sell things like cakes, which pupils have made.



## Sponsored silence

The teachers' favourite! Pupils ask friends and family to sponsor them to keep quiet for the whole of lunchtime. You can be sponsored to do anything: walk, run, hop, sing, skate...

## Games competition

Organise a games competition at lunchtime or after school. You could get sponsored to see how many penalties you can score or baskets you can shoot in 10 minutes.



#### Quiz show

Run a quiz in the style of your favourite TV show, and have prizes for the winners. Each class could play, and the winners go into a 'grand final' at lunchtime.



Getting active

Getting active

For the event to be successful, it will need to be well organised. Here's what you need to decide:

## Which event?

This will depend on how much time you have, what help you need and where you are going to have it.

## Who does what?

You will need a **team** to organise an event. Certain people will have **key roles**, but everybody can have a part to play in making the event a success.

## Key roles

**Project managers** make sure everything is running smoothly and help everyone get their jobs done.

Publicity managers create posters, leaflets and anything needed to let people know about the event.

**Promoters** get the word out and make sure everyone knows about your event.

People will be needed to manage things like ticket sales, food, money, music and equipment.

# When, Where and Why?

It's important to choose a date that doesn't clash with other big events like school outings or plays. Make sure the place where you have the event is suitable and pupils can get there easily. Finally, don't forget why you are doing it. Which charity will you choose, and how will you let people know where their money is going?



# Get some help

There will be people who can help you by giving you equipment or helping out on the day. You could also ask people to donate things that can be used as prizes for competitions. The best ways of asking for help is either to write a letter or make a phone call. Remember making contact might get you almost anything!



01

# Writing letters

You should be brief and try to keep your letter to one page if possible.

\* \* \* \* \* \* \* \* \* \* \* \* \* \*

\*\*\*\*\*\*

know them well.

A good headline will get their attention.

Say **why** you are writing.

Make it personal. Make the person

Tell them what's in it for them



Download guide to writing letters from www.schoolcouncils.org

St Dereks Primary School 34 Hill Road Fulchester F04 21 R

Mr B Smith Smith's Bouncy Castles Ltd 18 High Road Fulchester F02 9JL

Date

# ST DEREKS NEEDS YOUR HELP!

On March 28th, pupils at St Dereks Primary school are running a day of fundraising activities, to raise money for cancer relief.

We want to run activities which pupils will pay to take part in, and having a bouncy castle would be fantastic because everyone loves them.

Would it be possible for us to hire one of your bouncy castles at a special rate so that we can raise funds on the day?

We would be happy to promote your company by putting your name on the programme, and we're sure that lots of pupils and parents would hire from you for birthday parties!

If you are able to support this event, we would be very happy. Yours sincerely,

James, Raj, Aleesha

Dear Mr Smith

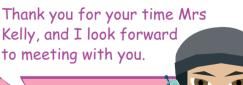
St Dereks School Council

# Making phone calls

Using the phone is the quickest way of contacting people, but it can be scary. Before you call, write down any details you need to remember so you can look at them while you talk.

- to thank them.

- (1) Hello, can I please speak to Mrs Kelly, the Catering Manager.
- 2) My name is Raj from St Dereks School Council, and I'm calling about our school dinners.
- Would you be able to come to a meeting with our School Council so we can tell you our ideas for improving school dinners?
- Just to confirm, you will be coming to the school to meet us on Wednesday May 14th at 12.30pm.
- (5) Thank you for your time Mrs Kelly, and I look forward to meeting with you.



Although St Dereks is quite a friendly school, we still have some bullying. Pupils can be nasty or hurt each other and we need to find ways of stopping it.

We wanted to find out more about bullying at our school, so we did a survey. We asked all the pupils to fill in a questionnaire.

# Types of bullying

Physical bullying (hitting, kicking, stealing) Verbal bullying (name calling) Indirect bullying (spreading nasty stories about someone, ignoring people)

Have you ever been b ☐ Yes	oullied?
How many times?  Once More than 5 times	2-5 times
Where did it happen? ☐ In the classroom ☐ In the playground ☐ In the toilets	☐ In the corridors ☐ Journey to/from school ☐ Somewhere else
Who were you bullied  A boy  A girl  Mixed group	I by?  A group of boys  A group of girls
Did you tell anyone a  Staff member Friends	bout it?  ☐ Family ☐ No one
Have you seen other ☐ Yes	pupils being bullied? ☐ No
Did you report it?  ☐ Yes	□ No
Have you any ideas h	ow we can stop bullying?

We found that most bullying happens in the playground, and people are most likely to tell a friend about the bullying.

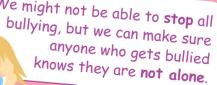
We did some research on the internet and found out about playground buddies. These are members of the School Council who are on duty in the playground during morning break and lunchtime. They get special training and if people need someone to talk to they can listen.



The buddies wear a special badge so people know who they are, and they have a 'buddy bench' where pupils can sit down to talk or play a game. Our team of buddies take turns so each day there are four buddies on duty.

After having the buddies for one term, we will ask pupils what they think about them. We hope the buddies will make people feel they have someone to talk to and feel safer in the playground.

> We might not be able to stop all bullying, but we can make sure anyone who gets bullied



# Behaviour

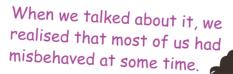
Our School Council has been thinking of ways to improve behaviour in school.

## Types of bad behaviour

- Being rude or swearing.
- Arriving late to a lesson
- Damaging property.
- Not doing homework
- Missing school without a proper reason.
- Disrupting a lesson.
- Fighting or shouting at people.
- Not wearing your uniform (if your school has one).

## Reasons why people misbehave

- When I was bored in class.
- When I was hungry
- When I couldn't understand a lesson.
- When our team lost the football match at lunchtime.
- When my mum told me off before school.
- When my friend wouldn't lend me her pencil sharpene







So we've got lots of punishments at our school, but what about things to encourage pupils to behave well?

## Ideas to improve behaviour

- Points for good behaviour, with a prize when you get a certain number.
- Badges or stickers which pupils can wear when they behave well.
- Certificates for good behaviour
- Lunchtime clubs or playground games for pupils who are bored.

Are there any behaviour issues that your School Council could look at?

68

# School Rules

Our School Council also looked at the school rules. Every school has a behaviour policy which says how pupils should behave, and what the punishments are.

But ours is really long and boring, so we re-wrote it in a language the pupils could understand.

Download classroom rules posters from www.schoolcouncils.org

# Classroom rules Key Stage 1

- We listen carefully
- We work quietly
- We are polite and friendly.
- We tell the truth.
- We always do our best.

## Classroom rules Key Stage 2

- We listen carefully and follow instructions.
- We show respect for others, treating them as we would like to be treated.
- We work quietly without disturbing our classmates.
- We look after our own belongings and keep the classroom tidy.
- We tell the truth.
- We do our best at all times.

# Contacts

#### School Councils UK

Advice on School Councils. www.schoolcouncils.org info@schoolcouncils.org T 0845 456 9428

#### Childline

Helpline for young people. www.childline.org.uk info@childline.org T 0800 1111

#### **NHS Direct**

Confidential health advice. www.nhsdirect.nhs.uk T 0845 46 47

#### **Kidscape**

Help and advice about bullying.
www.kidscape.org.uk
T 08451 205 204

#### **NSPCC**

Helpline for anyone worried about child abuse. www.nspcc.org.uk info@nspcc.org.uk T 0800 77 66 00

## **Children's Legal Centre**

Free legal advice. www.childrenslegalcentre.com clc@essex.ac.uk T 01206 873820

#### **Comic Relief**

Fundraising resources. www.comicrelief.com

#### **Equal Voice**

Drama resources to increase self esteem. www.equalvoice.net

#### Fax your MP

It's easy – you don't even need a fax machine! www.faxyourmp.com

#### **Bog Standard**

Improve the school toilets. www.bog-standard.org info@bog-standard.org T 0117 960 3060

#### **Eco Schools**

Advice on how to make your school 'green'. www.eco-schools.org.uk

#### **Groundwork UK**

Helpful local advice on improving school grounds. www.groundwork.org.uk
T 0121 236 8565

## **Bicycle Association**

Make more of cycling. www.ba-gb.com T 02476 553838

#### UNICEF

Find out more about chidren's rights. www.unicef.org



Index

# Index Co Co Co

Action Planning	26	Governor	17	Reporting Back	24	
Agendas	20	Ground Rules	19	Roads	52	
Assemblies	38	Lessons	50	Roles	13	
Behaviour	66	Letters	62	Secretary	13	
Bullying	64	Meetings	18	Staff	16	
Chairperson	22	Minutes	21	Suggestion Box	33	
Classrooms	50	Noticeboard	39	Surveys	35	
Community	54	Officers	13	Toilets	48	
Contacts	69	Phone Calls	63	Treasurer	13	
Dining Room	46	Playground	44	Vice-Chairperson	13	
Environment	56	Posters	34	Video	36	
Events	59	Publicity	32	Vision Statement	3	
Food	46	Recycling	56			



The DfES Innovation Unit works with everyone in schools to find new ways to improve learning. We look for ideas from all the schools in England as well as businesses and other organisations which do things in interesting ways. We want to help schools to keep getting better and for learning to be exciting for every single pupil. If you want to find out more about our work, please visit our website www.standards.dfes.gov.uk/innovation-unit. There's a special section for you that tells you all about our work and how you can send us your own ideas.

/ I

#### Being on the School Council is an important job, and it isn't easy!

This handbook will help you by explaining:

- · Why we need School Councils
- · How to be a School Councillor
- · How to run a School Council

It will also give you lots of ideas for projects like raising money, improving behaviour and sorting out the toilets!

Join the pupils and staff of St Dereks Primary as they show you how their Council has made a difference both inside and outside of their school.

ISBN 0-9535639-5-2

Supported by

department for

education and skills



School Councils UK provides training and resources to support pupil participation.

Website www.schoolcouncils.org
Email info@schoolcouncils.org
Phone 0845 456 9428
Registered Charity No. 1090137
Published by School Councils UK
Written by Gideon Lyons
Edited by Bhavini Algarra





designed by

www.premonition.co.uk